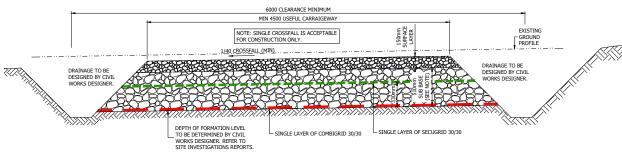
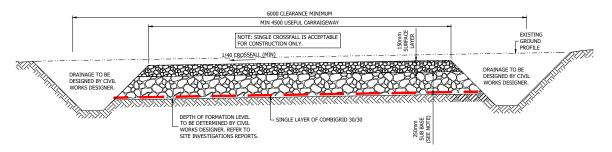


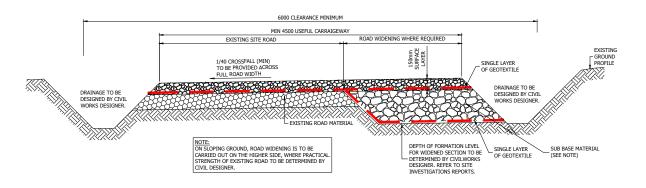
TYPICAL SECTION THROUGH NEW SITE ROAD UPON COMPLETION



TYPICAL SECTION THROUGH NEW SITE ROAD CONSTRUCTION PHASE (CBR BETWEEN 1% and 2%)
SCALE 1:50



TYPICAL SECTION THROUGH NEW SITE ROAD CONSTRUCTION PHASE (CBR BETWEEN 2% and 4%) SCALE 1:50



TYPICAL ROAD WIDENING ON EXISTING SITE ROADS WHERE REQUIRED CONSTRUCTION PHASE SCALE 1:50

rev.	modifications	by	date

Client
Gortyrahilly Wind DAC

Proposed Wind Farm at Gortyrahilly, Ballyvourney, Co. Cork

Stage Planning

itle

Road Construction Details
Sheet 1 of 2

Scales

As Noted

Surveyed Prepared By A.McC.

A.McC. S.M. 01-11-2021

Checked

© COPYRIGHT OF

JENNINGS O'DONOVAN & PARTNERS LIMITED,

CONSULTING ENGINEERS, FINISKLIN, SLIGO, IRELAND.

TEL. (0035371) 9161416.
FAX. (0035371) 9161080.
Email. info@jodireland.com
Web. www.jodireland.com

Figure | Parising

 Job No.
 Drawing no.
 Figure

 6225
 6225-PL-401
 2.7